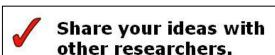


NATIONAL FEDERATION OF VOLUNTARY BODIES

Providing Services to People with Intellectual Disability

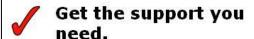


















OUR HOMES Co - Researcher Handbook

Handbook developed by
Edurne Garcia Iriarte
National Institute for Intellectual Disability
With support from Nancy Salmon and Claudine Callaghan
University of Limerick
In collaboration with The National Federation of Voluntary Bodies

*To develop this handbook, we drew from the handbooks the IRN used for the study "Relationships and Supports" (see Supporters and Co-researchers Handbook) with feedback from the IRN Research Team, to whom we are very thankful. Many thanks also to Debbie Lutz and Carolina Puyalto for their help with the interview.



NATIONAL FEDERATION OF VOLUNTARY BODIES Providing Services to People with Intellectual Disability

UNIVERSITY of LIMERICK

IRN Research Team

IRN Steering Committee

Patrick Santry (Chair)

Arthur Sexton (Vice Chair)

Brian Donohoe (Secretary)

Ger Minogue (Public Relations Officer)

IRN Members

Aine McDermott **Kevin Paul Buckley**

Alan Burke Laura Murray Anna Josephine Brennan Lisa McHugh

Anya Stickland Malachy McManus **Margaret Collins** Brian Hogan

Carol Anne O'Toole Marie Ryan Caroline O Doherty Marie Wolfe Martin Dooher Christina Burke Ciana Walsh Mary Gibney Ciara Heneghan Mary Madigan Claire Knox Michael Sullivan Conall Donal O Hobain Nancy Leddin

Nathan Tyrrell **Daniel Gibbons** Orla Gillan **David Singleton**

Patricia Carolyn **Derek Murphy** Pauline Skehan Dylan Thomas Joyce

Richard James Murphy Emer Hynes

Fionn Angus Ruth Costello Helen O'Regan Sally Lovegrove Seamus Conry Joan Body Joe Mulkerrins Sean Ryan

Josie Mulqueen Siobhan Patricia Donohue

Karl Henry Roche Slaine Shiels Kathleen McMeal Stephanie Dillon

Kathleen O'Leary Siobhan Patricia Donohue



NATIONAL FEDERATION OF VOLUNTARY BODIES

Providing Services to People with Intellectual Disability



Academic Supporters

Edurne Garcia Iriarte (TCD) Maria Walls (NFVB and NUIG) Nancy Salmon (UL)

Supporters

Alanna Haycock (TCD) Kathleen Greaney
Anne Wright Marian Spelman

Carolyn Gannon Marie Dillon

Ciara Kennedy Maura Gallaghue (TCD)

Ellie Casey Mary Barrett Imelda Callinan Paul Phillips

Jackie Moran Reena Collender Jonathan Angus Rob Hopkins

Liz Phelan Sarah Johnston

Caroline Shiel Theresa Okodogbe (TCD)

Josephine Flaherty Tony Lyons

Research Assistants

Andrew Turner (TCD) James Deegan (UL)
Carolina Puyalto (TCD) Sinead Deegan (UL)

Clare Keaver (UL) Siobhain O'Doherty (TCD)

Claudine Callaghan (UL) Stacey Lee (UL)

Deborah Lutz (TCD) Tessa Frankena (TCD)

Emma Burns (UL)

NFVB National Federation of Voluntary Bodies **NUIG** National University of Ireland Galway **UL** University of Limerick

TCD Trinity College Dublin





STEPS TO DO THE RESEARCH



1. Get a person to support me



2. Talk to the organisation / advocacy group



3. Find a good place for the interview



4. Give out information forms and flyers



5. Do the interview



6. Send back recording, notes and all forms to Edurne (Trinity), Nancy (Limerick) or Mary (National Federation of Voluntary Bodies)



7. Forms



SECTION 1 GET A PERSON TO SUPPORT ME





INCLUSIVE RESEARCH NETWORK Give the supporter handbook to the person who is going to support me SUPPORTER HANDBOOK Ask the person supporting me to read about their role (I can find this information on the next page) Can you help me with Ask my support person to the steps for this • **Help me** go through the next research? steps Practice with my support person



This information is about your role as my supporter:

Thanks for agreeing to be my supporter when I do interviews that are part of the IRN project on Moving and Independent Living.

When you support me, you need to remember I am the one doing the research.

When supporting me, please remember that I am the person doing the research. **Do your best not to jump in and take over.**

During the interviews, please follow my lead and support me if I ask for help or if I need to get things back on track. If I forget a step remind me of what I skipped.

Don't speak for me and respect my expertise.

In the next page, you can see all the steps I will follow with your support.



As well as supporting me when I ask, you will:

Step 1: Clarify your role with me

- Check that I understand that you are there to support me but not to do the interview yourself
- Practice the steps involved in running the interview with me before we meet with participants

Step 2: On the day of the interview

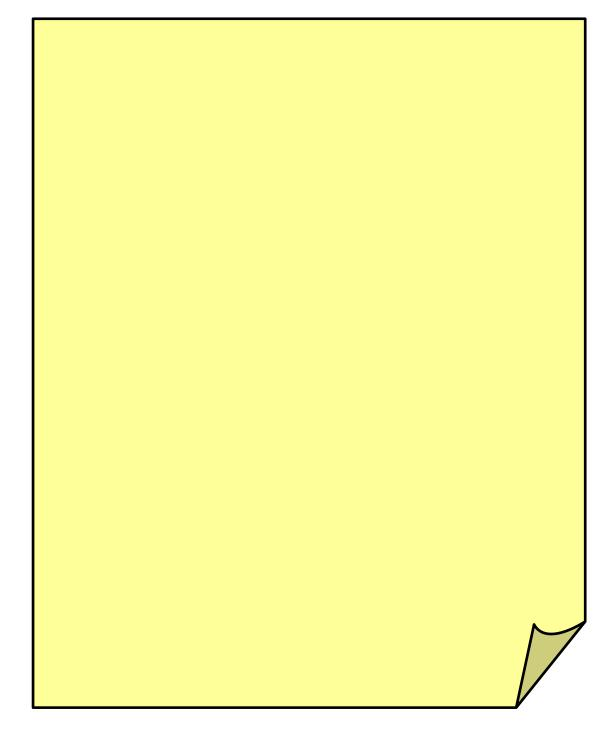
- Make sure I give the information forms to interview participants and their supporters before the start of the interview
- Check that interview participants understand the information form.
- Help me check that participants understand what the study is about
- Make sure interview participants have a chance to ask questions
- Help me give out and collect signed consent forms
- During the interview, write down key ideas discussed in a notebook
- Look out for signs that the participant is uncomfortable or is getting upset during the interview
- We will take some time to talk about the interview when it is done key things the participant said, what went well, anything that happened that wasn't planned.

Step 3: Send by mail research materials

Help me gather all the materials to send back to NIID or UL



NOTES



SECTION 2 TALK TO THE ORGANISATION/ ADVOCACY GROUP





2. TALK TO THE ORGANISATION/ ADVOCACY GROUP

	á	
	1	



Make a list of people who:

- I am going to talk to about the study and
- Invite them to take part in the study.

LIST PEOPLE I WILL TALK TO ABOUT THE STUDY



2. TALK TO THE ORGANISATION/ ADVOCACY GROUP





information forms for people with intellectual disabilities, supporters, and organisations

(I can find the information forms in section 7)



Go to the organization / advocacy group



Talk to the organization / advocacy group

- check if they are interested in the study
- ask when would be a good time and day to run the interview



Check with the managers of The organization that it's ok to run the interviews (I can find the organisation's agreement in section 7)



2. TALK TO THE ORGANISATION/ ADVOCACY GROUP



Talk to the social worker / key worker at the organization

 Make sure she / he is available to talk to any focus group participant in case the interview discussion makes them feel upset



Ask if you can use one of their rooms



Check the room

SECTION 3 FIND A GOOD PLACE FOR THE INTERVIEW



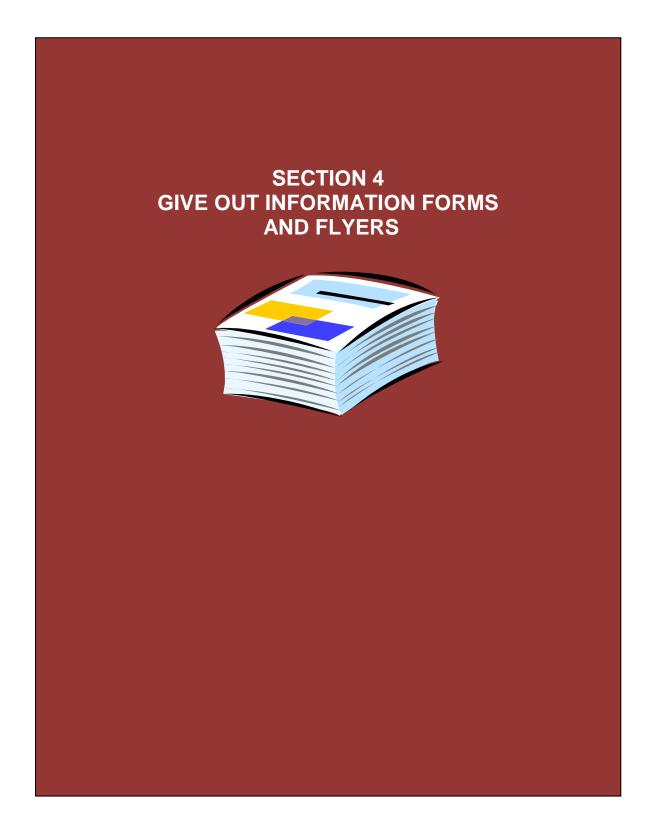


3. FIND A GOOD PLACE FOR THE INTERVIEW

	Make sure that the room:	
	is comfortable (not too hot, not too cold)	
	is bright	
PRESS TO OPEN	is easy to get to	
الح.	Is close to bathrooms that everyone can use	
4	has enough space for up to 4 people	



4. GIVE OUT INFORMATION FORMS AND FLYERS





4. GIVE OUT INFORMATION FORMS AND FLYERS

		V
	Ask people for a good time / day they can come to the interview	
	Organize the interview at least one week after you have talked to the organization / advocacy group	
	Book a room to run the interview	
a arm	Add the day, time and place on the flyer	
₩	Put up flyer with information	
	(You can find the flyer in section 7)	
Form	Give people information forms	
	(I can find the information forms in section 7 of this handbook)	
	Talk to people with intellectual disabilities and supporters about the study	
?	Answer any questions they have	



SECTION 5. DO THE INTERVIEW





BEFORE PEOPLE ARRIVE

7 5 4 7 6 7 6 7 6 7 6 7 6 7 6 7 6 7 6 7 6 7	Arrive about 30 minutes before the interview starts	
	Check that you have	
	Note paper	
	Pens and paper for people taking part in the interview	
	Recorder and batteries (You can borrow one from Edurne or Nancy if you don't have one)	
NELATIONSHIPS AND SUPPORTS STUDY SUMMARY FORM TO DE COMPLETED BY CO. RESEARCHESS RESEARCHE	Consent and information forms	

(You can find the consent forms in

(You can find the information forms

section 7)

in section 7)



What to do next	
Put about 4 chairs around a table (leave spaces for wheelchair users)	
Put drinks and snacks on table to the side	

When you have all ready, you must wait for the people to come.

 When the participant comes, greet him or her. There are some tips at the end on how you can do that.



 Once you read the information form to the interview participant you need to check that he or she understands the study

 If they agree to take part in the study, they can sign the consent form.

*You already gave the information form to

^{*}You already gave the information form to them when you went to the organization.

WHEN THE PARTICIPANT ARRIVES



Meet the participant at the door, chat to her or him and make them feel comfortable.

You could say...

Thanks for coming, how are you today?

In your own words



Show them where the **drinks and snacks** are.

You could say...

Here is the tea and coffee. Please help yourself.



Ask the participants to sit down.

You could say...

Please take a seat.



Introduce yourself and your supporter. Ask the participant to introduce themselves and their supporters.

You could say...

Hi, my name is	This is my
supporter	Can you tell
me your name and	d the name of your
supporter?	



Explain what the study is about.

You could say...

We are here today to talk about home and independence.

NOW YOU ARE GOING TO GET CONSENT FROM THE INTERVIEW PARTICIPANT AND HIS OR HER SUPPORTER



GET CONSENT



Read information form out loud for the participant. Ask the participant if they have any questions.

You could say...

Please ask any questions you have about this.



Ask my supporter to check if everyone understands.

You could say...

___ is going to ask you four questions to see if I explained everything well to you (these questions are on page 52-57)



Explain consent forms and ask if they want to sign them.

You could say...

If you are happy taking part in the interview, please sign the consent form.





Ask if the participant is OK with being recorded.

Remind him or her that their participation is voluntary and they can stop taking part in the interview if they want to.

You could say...

We want to record this so we don't forget what you say. Is this OK?

RUN THE INTERVIEW



If everyone is ok with being recorded, put the recorder in front of you and **press record.**If somebody says "no", ask my supporter to take notes.



Explain the rules.

You can also ask interview participant to add other rules.



- 1. Have mobile phones switched off
- 2. There are no right or wrong answers
- 3. It is OK if the person does not want to answer a question.
- 4. Any other rules?

4

SOME TIPS TO RUN THE INTERVIEW



Ask the questions (the interview is at the end of this handbook, on page 61).



My supporter will write down ideas that you talk about in a notebook.



Give the interview participant time to talk about each question.

You could say...

Tell me more about...



Listen carefully to what the person you interview is saying.



Show the person you are listening. For example, nod your head and smile.



When you finish asking all the questions on the form, ask the participants if they would like to say something else.

You could say...

Is there anything else you would like to say about home or independence?



BEFORE PEOPLE LEAVE



Ask the participants how they are feeling after the interview.

You could say...

How are you feeling now?



Thank them for coming to the interview.

You could say...

Thanks for coming today and telling me what you think.



Tell participants the **next steps**.



- We are going to send these recordings National Federation of Voluntary Bodies
- The findings of the study will be published as a report.
- We'll be happy to come and present the results of the study when we have the final report.





Make sure the room is tidy when you finish. Bring everything with you.



6. SENDING INFORMATION BACK

SECTION 6.

SEND BACK RECORDING, NOTES AND ALL FORMS BACK TO NATIONAL FEDERATION OF VOLUNTARY BODIES









6. SENDING INFORMATION BACK

Play the recorder to make sure the sound is OK. If the recorder didn't work, try to summarize all the responses in a new recording	
 Talk to your supporter about how the interview went: What was good about the interview? What wasn't that good about the interview? How do you think participants felt? 	
Gather consent forms. Put notes in the envelope	
Put the forms in an envelope	
Put the recorder in an envelope	

Send the forms, notes and recording back to National Federation of Voluntary Bodies



6. SENDING INFORMATION BACK



Brian Donohoe and Mary Barrett National Federation of Voluntary Bodies Oranmore Business Park, Oranmore, Galway, Ireland.





SECTION 7 FORMS

SECTION 7 FORMS



SECTION 7 FORMS

		Page
Interview Flyer		34
Information forms		
2	Organization	35
Form	Study participants	41
	Supporters of study participants	47
Pre-Consent questions Consent forms		53
	Organisation (agreement)	58
Form	Study participants	59
	Supporters of study participants	60
Interview		61
Resources for Mental Health		76

Form

SECTION 7 FORMS

Home and Independence Study - Flyer

The Inclusive Research Network is pleased to invite you to talk about home and independence in an interview.

We are inviting you because we think your opinion is important.

We will ask you questions about



Where do they live now?
What other places have you lived in?
What was like to move from one place to the next?

We will meet:

Where?	
When?	
What Time?	

Your organisation has a copy of this flyer.

If you have any questions, please contact the Inclusive Research Network (IRN):

- (091)792316 or
- email irn@fedvol.ie

SECTION 7 FORMS



Home and Independence Study Information Form: Organisations



Hello, my name is _____ and I am a member of the Inclusive Research Network.

I'm doing a study on home and independence.



This study has been approved by the Research Ethics Committee at Trinity College Dublin in November 2013. This means that we know and will respect the rights of people taking part in the study.



I would like to ask you for permission to talk to people in your organisation about the project. I may also ask you if it is okay to do an interview in an office in your building.

I will talk with people

who identify as having an intellectual disability and



 who are moving or would like to move to another place where they are more independent.



I want to know:

- Where do they live now?
- What other places did they live before?
 What was like to move from one place to the next?

If they decide to take part, I'll ask them to:

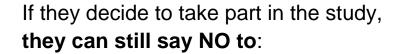


Take part in 1 interview of about 1 hour.



- Give permission to audio-record the interviews. We want to keep the things they say and use your own words.
- However, they can say NO to:
 - Taking part in the study

If they say NO to taking part in the study that will be Ok.





- Recording the interviews
- If they say NO to recording, that will be Ok, and they can still take part in the study. I or my supporter will take notes.



What are the gains if they take part?



- There are no benefits to them by doing this study.
- However, we hope that the study tells us about where and how people with intellectual disability live and what things we need to change.



 They can be of great help to us taking part in this study.

What are we going to do with the things they tell us?



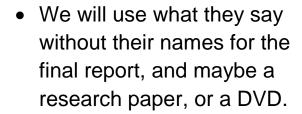


- We want to keep what they say for five years.
- Only me, my supporter, the researchers from Trinity, the National Federation or University of Limerick will be able to look at the tapes or notes. We will delete names from the notes so nobody else will know what they said.





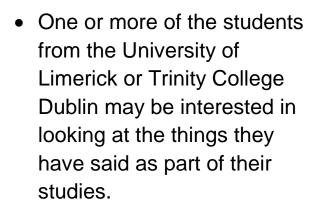
For example, we will say, a man said that he had moved to a new apartment in a town.



 Their names won't appear in any of those publications next to the things they say.



- Nobody who reads the report will know what they have said. We will change:
 - Names and places
 - Other things that can make others recognise them.
- If they don't want us to use some of the things they tell us, we won't.













 They will use them to write a long report. However, this will only happen if participants agree to it.
 Students will respect all their rights and will have to ask the university for permission to use what participants say. The university will only give them permission if students are going to protect participants' identity.

Please let me know if you agree to us approaching the residents in your organisation to take part in this study.





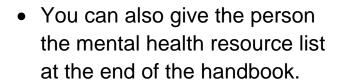






- Do you have any questions?
- If they want to take part, I'll ask them to sign the consent form.
- They can tell me if they want to take part the following week.
- They can stop taking part in this study at any time and that is ok.
- If they do not feel well during the interview about the things we talk about, they can ask me to stop the interview and talk to one a support person in the organisation.







 I'll ask people to tell me what they will be doing if they take part in the study before they sign the consent form.



If you have any questions about this study, you can contact Edurne Garcia, at Trinity College Dublin. She is a member of the Inclusive Research Network.



01896 2200



iriartee@tcd.ie



You can also contact the Trinity Research Ethics Committee at mcsweej@tcd.ie

Thank you!



Home and Independence Study Information Form: Study Participants

Inclusive Research Network

Hello, my name is _____ and I am a member of the Inclusive Research Network.



I'm doing a study on home and independence.



This study has been approved by the Research Ethics Committee at Trinity College Dublin in November 2013. This means that we know and will respect your rights if you take part.



We are talking to people with intellectual disabilities in Ireland about where they live and about independence.



I want to know:

- Where you live now
- What other places you lived in the past
- What it was like to move from one place to the next.
- What supports you have.



If you decide to take part, I'll ask you to:







 Audio-record your interviews. We want to keep the things you say and use your own words.



- However, you can say NO to:
 - Taking part in the study
 If you say NO to taking part in the study,
 that will be Ok.

If you decide to take part in the study, you can still say NO to:



- Recording your interviews
- If you say NO to recording, that will be Ok, and you can still take part in the study. I or my supporter will take notes.

What do you gain if you take part?



- There are no benefits to you by doing this study.
- However, we hope that the study tells us about where and how people with intellectual disability live and what things we need to change.
- You can be of great help to us by taking part in this study.



What are we going to do with the things you tell us?



For example, we will say, a man said that he had moved to a new apartment in a town.



- We want to keep what you say for five years.
- Only me, my supporter, the researchers from Trinity, the National Federation, or University of Limerick will be able to look at the tapes or notes. We will delete your name from the notes so nobody else will know what you said.
- We will use what you said without your name for the final report, and maybe a research paper, or a DVD.
- Your name won't appear in any of those publications next to the things you said.
- Nobody who reads the report will know what you said. We will change:
 - Your name and the places you talk about and
 - Other things that can make others recognise you.











- If you don't want us to use some of the things you tell us, we won't.
- We will protect your identity.
 - One or more of the students from the University of Limerick or Trinity College Dublin may be interested in looking at the things you have said as part of their studies.
 - They will use them to write a long report. However, this will only happen if you agree to it. Students will respect all your rights and will have to ask the university for permission to use what you said. The university will only give them permission if students are going to protect your identity.

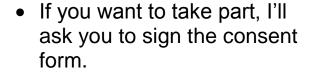


Please think about taking part in the study



Do you have any questions?







 You can tell me if you want to take part next week



- You can stop taking part in this study at any time and that is ok.
- If you do not feel well during the interview about the things we talk about, you can ask me to stop the interview and talk to _____ (a support person).



 Can you tell me what will you be doing if you take part in the study? I can ask you some questions.





If you have any questions about this study, you can contact Edurne Garcia, at Trinity College Dublin. She is a member of the Inclusive Research Network.



01896 2200



iriartee@tcd.ie



You can also contact the Trinity Research Ethics Committee at mcsweej@tcd.ie

Thank you!



Home and Independence Study Information Form: Supporters of Research Participants

Inclusive Research Network Hello, my name is _____ and I am a member of the Inclusive Research Network.



I'm doing a study on home and independence.



This study was approved by the Research Ethics Committee at Trinity College Dublin in November 2013. This means that we know and will respect the rights of people taking part in the study.



I'm asking you to read this information form as you have been identified by one of the participants in this study to be their support person.



Participants in this study are people who

- identify as having an intellectual disability and
- are moving or would like to move to another place where they are more independent.



I want to know:

- Where do they live now?
- What other places lived in?
- What was like to move from one place to the next?



If they decide to take part, I'll ask them to:



- Take part in 1 interview of about 1 hour.
- Give permission to audio-record the interviews. We want to keep the things they say and use your own words.



- However, they can say NO to:
 - Taking part in the study
 If they say NO to taking part in the study,
 that will be Ok.
 - If they decide to take part in the study, they can still say NO to:
 - Recording the interviews



 If they say NO to recording, that will be Ok, and they can still take part in the study. I or my supporter will take notes.

What are the gains if they take part?





- There are no benefits to them by doing this study.
- However, we hope that the study tells us about where and how people with intellectual disability live and what things we need to change.
- They can be of great help to us taking part in this study.



What are we going to do with the things they tell us?











- We want to keep what they say for five years.
- Only me, my supporter, the researchers from Trinity, the National Federation or University of Limerick will be able to look at the tapes or notes. However, we will delete their names from the notes so nobody else will know what they said.
- We will use what they say without their names for the final report, and maybe a research paper, or a DVD.
- Their names won't appear in any of those publications next to the things they say.
- Nobody who reads the report will know what each person has said. We will change:
 - Names and places
 - other things that can make others recognise them.



For example, we will say, a man said that he had moved to a new apartment in a town.









- If they don't want us to use some of the things they tell us, we won't.
- One or more of the students from the University of Limerick or Trinity College Dublin may be interested in looking at the things they have said as part of their studies.
- They will use them to write a long report. However, this will only happen if participants agree to it. Students will respect all their rights and will have to ask the university for permission to use what participants say. The university will only give them permission if students are going to protect participants' identity.

Please let me know if you agree to provide support to one of our participants in the study.







- Do you have any questions?
- If they want to take part, I'll ask them to sign the consent form. I'll ask you to sign a consent form as well.
- They can tell me if they want to take part the following week.

FERT

SECTION 7 FORMS







- They can stop taking part in this study at any time and that is ok.
- If they do not feel well during the interview about the things we talk about, they can ask me to stop the interview and talk to a support person in the organization.
- I'll ask residents to tell me what they will be doing if they take part in the study before they sign the consent form.



If you have any questions about this study, you can contact Edurne Garcia, at Trinity College Dublin. She is a member of the Inclusive Research Network.



01896 2200



iriartee@tcd.ie



You can also contact the Trinity Research Ethics Committee at mcsweej@tcd.ie

Thank you!



Now check that the person you are going to take part in the interview understands

- what she or he is going to do and
- what the study is about.

You can say:

I am going to ask you four questions to see if I explained everything well to you.



1. If you decide to take part in this research, what are we going to talk about? (Please pick one of these two options)

going swimming?



OR

• home and independence?





- 2. If you decide to take part in this research, what will you be doing? (please pick one)
- ☐ Going bowling



OR

☐ Doing 1 interview





- 3. If you take part in this study... (please pick one)
- ☐ We will tell everyone your name



OR

We will keep your name and details private





- 4. If you don't want to keep answering the questions...(please pick one)
- You can stop answering the questions at any time



OR

You have to answer every question. You are not allowed to stop





Now check the answers:

If all the answers are correct, ask the person to sign the consent form.

"You have answered all the questions and now I will fill in a consent form with you."

If one or more of the answers are incorrect, you can say,

'Let's go back over that part of the information letter again.'

Then repeat the question or questions that were incorrect.

If one or more of the answers are <u>still</u> incorrect, you can say,

'Some details about the study are hard to understand. It would helpful to have a support person with you for the interview. When you have organized a support person we'll be happy to come back to do the interview with you.'



Home and Independence Study Organisation's Agreement

I have received and read information about the Home and Independence Study. I agree that A member of the Inclusive Research Network: Can approach residents in this organisation about taking part in this study. Can put up flyers of about the study in the notice board. Can hold an information session in the premises of the organisation. Can conduct one or more interviews in the organisation. Can access the organisation Social Worker if the participant becomes upset about the interview. The organisation: Won't have access to what participants say. Will receive a copy of the final report. Signed: Printed name: Date: _____



Home and Independence Study Consent Form: Study Participants

LA MARANA		ead or someone has read the mabout this study.
	All my q	uestions have been answered.
STOP	I know to study at any tin	hat I can stop taking part in this ne.
	l agree t	o be part of this study.
6.0	My interviews Yes No	can be recorded:
	University of L	Trinity College Dublin and merick can use my interview for nd to write a long report.
Participant's I	Printed Name: _	
Participant's Signature		Date
Researcher's Signature		 Date

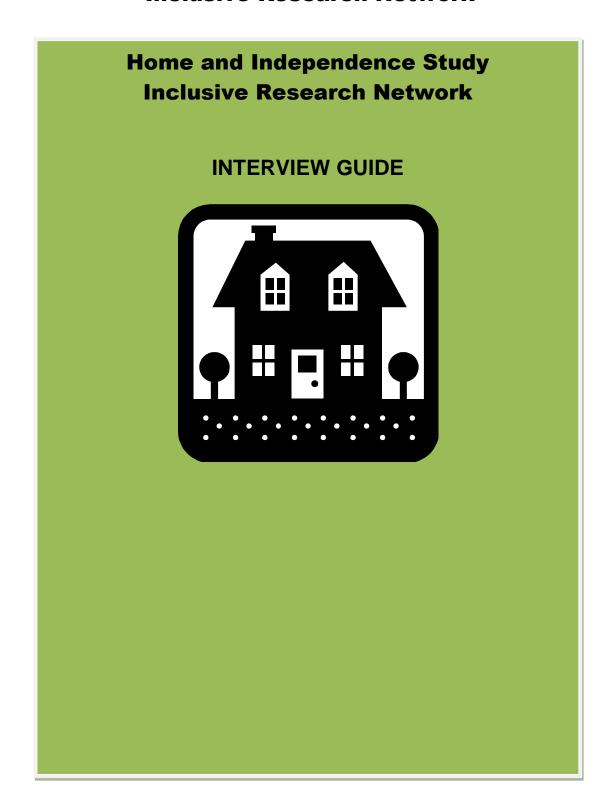


FORMS

HOME AND INDEPENDENCE STUDY **CONSENT FORM FOR SUPPORTERS OF INTERVIEW PARTICIPANTS**

Please tick

	I have had this research explained to me.
	I have been able to ask questions and have them answered.
	I understand what is expected of me as a support person of the
	interview participant (help him / her express their own views).
	I will support the interview participant to speak up at the interview.
	I will not speak for the interview participant I support unless invited
	to do so by him / her.
	I will not speak for the other interview participants and the IRN co –
	researcher.
	I understand that the interview will be recorded using audio
	equipment.
	I will not talk about what goes on in the meeting to other people.
	I agree to take part in this project.
Signed:	
Printed :	name:
Date:_	



I'm going to ask you some questions about you.

STOP

You don't have to answer them if you don't want to.

You can stop answering them at any time.

1. What is your name?





We will use a different name in the study so nobody else knows what you have told us.

2. Please tick whether person is a man or a woman







Woman ___

3. Would you mind telling me your date of birth?



Day____ Month____ Year_____



If the person does not answer, you can ask "how old are you?"

4. Where do you live now? (name of city/town)	

Is that a...







City ____ Countryside _____ Town ____

5. Are you originally from there?

YES

NO, where are you from?

6. The place where you live now:



Listen carefully to what the person says!

Is that...?





Your family Home ____ A flat/apartment ____



A home with 10 or more other people ____



A group home ____



Your house Other place

7. Are you living on your own or with others? (share the	
house)	





On your own ____

With others ____

Who are they?
If the person does not answer, ask them if they are family, friends or flat mates?

How many live in the house including you?

Did you choose the people you live with?

8. Would you mind telling me if you own the house where you live?







Yes, I own the house

No, I rent the house

Other people own the house





Keep in mind that some people get the disability allowance.

I'm going to ask you some questions about school and work.

You don't have to answer them if you don't want to.



You can stop answering them at any time.

1. Have you been in School or are	you in School?
Yes	No
Can you tell me about the	What did you do instead of
time you spent at school?	going to school?
Was that a special school	
for people with disabilities or	
a school for all children?	
Special school	
School for all children	
2. Are you working right now?	
Yes	No
Can you tell us about your	Have you worked before?
work?	Paid
	Unpaid
Paid	
Unpaid	

You have done very well. Do you want to take a break now or do you want to continue with the questions?



If the person wants to take a break, you can say: "Ok, we can stop now and we'll continue in 5 minutes here".

If the person is happy to continue now, go to the next page.

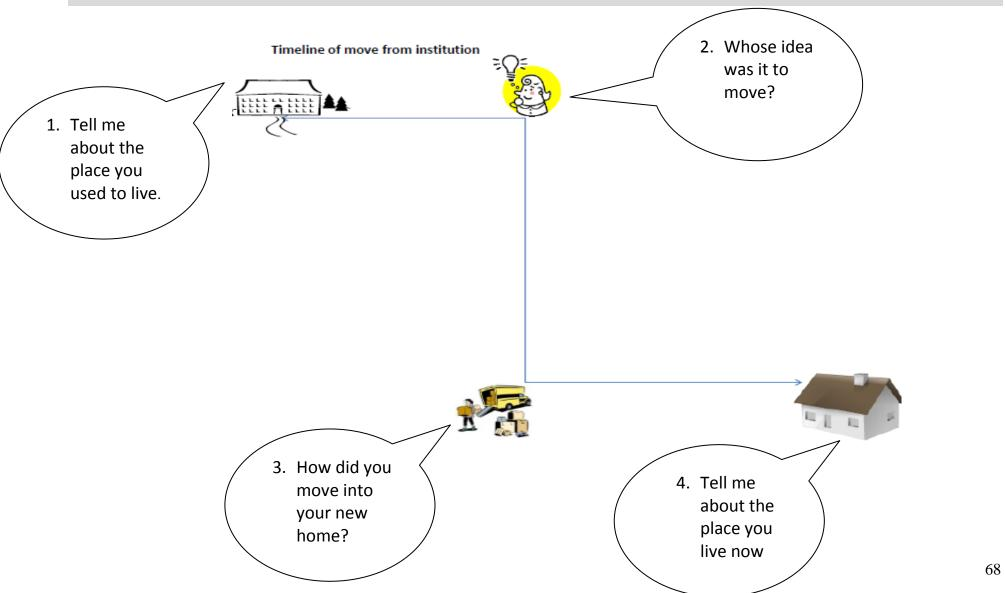
I'm going to ask you questions now about the places where you have lived before you moved to this house.

I'm going to show you some pictures. In which place did you live last?



Which place was the best to live? Why?

I'm going to ask you questions now about when you moved to the place where you live now.



Now I would like to ask you about the place where you used to live before moving where you live now.

1. What was good about those places?	YES
	1125
	
	7
2. What wasn't good about those places?	NO -
3. Anything else you would like to say?	

I am now going to ask you questions about the time when you moved places. You don't have to answer them if you don't want to. You can stop answering them at any time.

1. Did you have a choice about staying or moving out?



2. Did you want to move out?

Yes ____ No ___



If the person does not answer, you can ask:

Did the place close?

Did the staff tell you that you had to move?

Did your family tell you that you have to move?

Before you moved to the place where you live now...

- 1. Can you tell me how it all happened?
- 2. How long were you waiting before you actually moved?

3. How did you feel about the support you got to move?

4.Did you choose where you live now?

- 5. Why did you pick this place? _____
- 6. Did you get to see the place before you moved? _____





You have done very well. Do you want to take a break now or do you want to continue with the questions?



If the person wants to take a break, you can say: "Ok, we can stop now and we'll continue in 5 minutes here".

If the person is happy to continue now, go to the next page.

Is the place where you live now better?

Yes ____

Why is it better?





If the person does not know what to answer, ask:

Is the place less busy, less quiet, you like the house, the people, the staff?

If the person answers NO

Why is it not better?





If the person does not know what to answer, ask:

Is the place as busy, as quiet as before, you don't like the house, the people, the staff?

If the person answers SAME

Why is it the same?



|เรตมาอ<u>เ</u>นะ==



If the person does not know what to answer, ask:

Is the place as busy, as quiet as before, you don't like the house, the people, the staff?

Would you like to move to a differ	ent place?
------------------------------------	------------

Yes___

No ____

If the person answers YES,

Where would you like to move?



You are doing very well. Do you want to take a break now or do you want to continue with the questions?



If the person wants to take a break say "Ok, we can stop for 5 minutes".

If the person is happy to continue now, go to the next page.

I'm going to ask you questions now about the support you get where you live.

1. How many people do you have supporting you?
2. How do you get on with them?
3. Did you choose your own support?
4. Are you happy with the support you get?

Yes	No
What makes you feel happy about the support?	Would you like to change anything?

5. Who are the people supporting you?	

6. What do they provide support for?

Let's take a few minutes to fill out this diary. Are there activities you do on certain days of the week? (for example, work, sport, grocery shopping, daily routines). Do you have support to do any of these activities?

	Monday	Tuesday	Wednesday	Thursday	Friday	Saturday	Sunday
Morning							
Afternoon							
Evening							



If the person does not answer, you can ask them if they get support with cooking, cleaning, tidying up my room etc..

7. What are	you looking for in a supporter?
!	If the person does not answer, prompt for 'being respectful, being friendly, have a good sense of humour, help to make decisions'.
8. Is there a	ny other support you need to live more independently?
9. Have you disabilities?	heard of the UN convention on the rights of persons with
Yes	No

We have finished! Thank you very much

You have the right to choose where you live and who you live with!

Resources for Mental Health

First point of contact:

Anyone who feels distressed can contact their doctor to talk ask for advice about services and supports.

Other services and supports include:

1. Aware: This service aims "to create a society where people with depression and their families are understood and supported, are free from stigma and have access to a broad range of appropriate therapies to enable them to reach their full potential."

Contact Information
Website: www.aware.ie
Helpline: 1890 303 302
Email: wecanhelp@aware.ie

2. Grow is a voluntary mental health organization that helps people who are experiencing mental health problems.

Contact Information
Website: www.grow.ie/
Phone: 1890 474 474
Email: info@grow.ie

3. Limerick Mental Health Association: This organization is connected to the national voluntary organization Mental Health Ireland. "The aims are to promote positive mental health and support people who experience mental health difficulties"

Contact Information

Website: http://www.lkmentalhealth.ie/index.htm

Phone: 061-446786

Email: info@LKmentalhealth.ie

4. Pieta House offers counseling and support services to people in mental health crisis.

Contact Information
Website: www.pieta.ie
Phone: 353 (01) 601 0000
Email: mary@pieta.ie

5. The Samaritans offers private emotional support, 24 hours a day for people who are feel distressed"

Contact Information

Website:

http://www.samaritans.org/talk_to_someone/find_my_local_branch/ireland.aspx

Phone: 1850 60 90 90 Email: jo@samaritans.org